2025

Waste & Recycling Collection Schedule



Curbside Waste & Recycling Pickup Zones

ZONE 1 - TUESDAY

Within the Narol and West Pine Ridge boundaries excluding the Keaschell Trailer Park

ZONE 2 - WEDNESDAY

Within the Gonor and Lockport areas, including west of PTH 59 and south of PTH 44

ZONE 3 - WEDNESDAY

North of PTH 44, west of PTH 59 and south of PR 509

ZONE 4 - THURSDAY

North of PR 509, west of PTH 59 up to Road 80N, and west of Road 29E from Road 8oN up to and including the Peltz Drive area

ZONE 5 - FRIDAY

East of PTH 59, north to RD 79 N, west of Garson to Road 76N, and including the Goodman's subdivision east of PTH 59

Southern RM Boundary

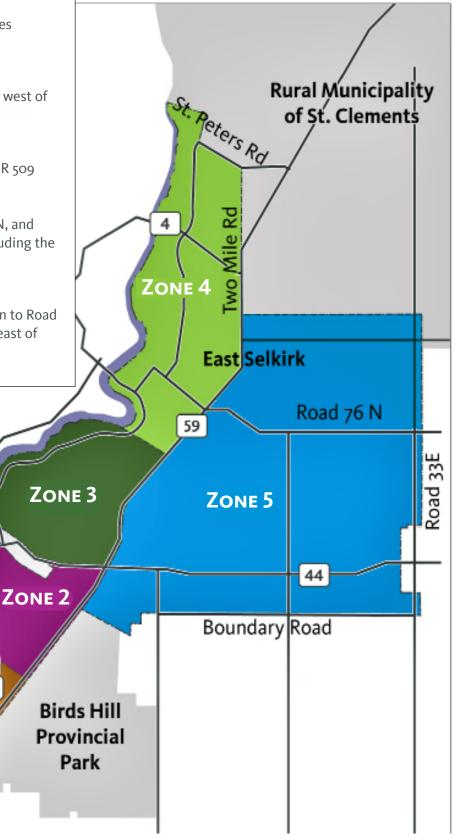
Lockport

Zone 1

202

1043 Kittson Road Box 2, Group 35, RR 1 East Selkirk, MB RoE oMo

Phone: 1-204-482-3300 info@rmofstcelements.com rmofstclements.com



2025



Waste & Recycling **Collection Schedule**



COLLECTION ZONES







Set all

Waste will be collected in your zone EVERY WEEK Bi-weekly recycling collection outlined below

JANUARY 2025									
S	S M T W T F								
			1	2	3	4			
\vdash			0						
5	6	7	8	9	10	11			
12	12	1.4	15	16	17	18			
12	13	14	15	16	17	10			
19	20	21	22	23	21	25			
ן פי ן		21	22	۲۵	24	^>			
26	27	28	29	30	31	\vdash			
-"	-'	-"	_9		۱۰.۱				

FEBRUARY 2025									
S	M	T	W	<u>T</u>	F	1			
2		4	_	6	7	8			
	3	4	5	$ $	/	$ $ $^{\circ} $			
9	10	11	12	13	14	15			
16	17	18	19	20	21	22			
23	24	25	26	27	28				

S	MARCH 2025								
						1			
2	3	4	5	6	7	8			
9	10	11	12	13	14	15			
16	17	18	19	20	21	22			
23 30	24 31	25	26	27	28	29			

APRIL 2025										
S	S M T W T F S									
		1	2	3	4	5				
6	7	8	9	10	11	12				
13	14	15	16	17	18	19				
20	21	22	23	24	25	26				
27	28	29	30							

MAY 2025									
S	М	T	W	T	F	S			
				1	2	3			
4	5	6	7	8	9	10			
11	12	13	14	15	16	17			
18	19	20	21	22	23	24			
25	26	27	28	29	30	31			

ς	JUNE 2025									
1	2	3	4	5	6	7				
8	9	10	11	12	13	14				
15	16	17	18	19	20	21				
22	23	24	25	26	27	28				
29	30									

JULY 2025									
S	M	<u>T</u>	2	3	4	<u>5</u>			
	Щ								
6	7	8	9	10	11	12			
13	14	15	16	17	18	19			
20	21	22	23	24	25	26			
27	28	29	30	31					

AUGUST 2025									
S M T W T F S									
					1	2			
3	4	5	6	7	8	9			
10	11	12	13	14	15	16			
17	18	19	20	21	22	23			
24 31	25	26	27	28	29	30			

SEPTEMBER 2025									
S	M	T	W	T	F	S			
	1	2	3	4	5	6			
7	8	9	10	11	12	13			
14	15	16	17	18	19	20			
21	22	23	24	25	26	27			
28	29	30			П				

	OCTOBER 2025									
S	М	T	W	T	F	S				
			1	2	3	4				
5	6	7	8	9	10	11				
12	13	14	15	16	17	18				
19	20	21	22	23	24	25				
26	27	28	29	30	31					

NOVEMBER 2025									
	M					1			
2	3	4	5	6	7	8			
9	10	11	12	13	14	15			
16	17	18	19	20	21	22			
23 30	24	25	26	27	28	29			

DECEMBER 2025										
S M T W T F S										
	1	2	3	4	5	6				
7	8	9	10	11	12	13				
14	15	16	17	18	19	20				
21	22	23	24	25	26	27				
28	29	30	31							

Please check municipality social media for updates around the holiday season



YOUR CURBSIDE COLLECTION PROVIDER:





ACCEPTABLE ITEMS





RECYCLE RIGHT: These items are acceptable in your recycling bin. Ensure all items are **EMPTY AND CLEAN**.

RECYCLE RIGHT ST. CLEMENTS

Include these items (rinsed and free from grease, food and other residue) in your single stream recycle bin - no sorting or bagging required.

PLASTICS

WHAT EMPTY AND CLEAN Plastics labeled #1-7 including bottles, lides, containers, take-out food containers, clamshells and trays, #5 and #6 single serve coffee pods.









GLASS

WHAT EMPTY AND **CLEAN** Bottles and Jars (All Colors).



CARTONS

WHAT EMPTY AND CLEAN

Boxed Food and Beverage Cartons, Paper Cups.





METAL

WHAT EMPTY AND CLEAN

Aluminum and Steel Cans, Aluminum Foil.









PAPER

WHAT Newspaper, Magazines, Printed Paper and Shredded Paper.

HOW

Shredded paper in a clear plastic bag. This is the only item that should be bagged.







CARDBOARD

WHAT FLATTENED AND **DRY** Cardboard no larger than 4' x 4' x 1'.









HOW TO PLACE YOUR RECYCLING CART FOR COLLECTION

PLACE YOUR CART - with the back wheels towards the curb or at the edge of the road; close lid.

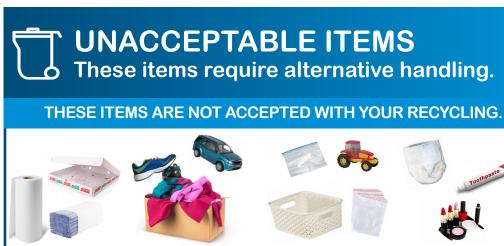
POINT YOUR CART - the cart lid opens up from the centre of the road or lane.

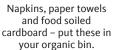
SPACE YOUR CART - leave one arm's length clearance (one meter or 39 inches) on all sides of each cart. This is to allow the collection truck enough room to grab your cart.

LOOK UP - avoid placing your cart under hydro or telephone wires, basketball hoops, awning and tree limbs.

IN WINTER - clear snow away from the area around and under where you place your cart at the curb or lane. Do not place carts behind or on top of snowbanks; clear snow and ice off lids so they will open easily when emptied.







Textiles and other items that can be re-used.



Plastic items not labeled #1-7 or large plastic products.



Diapers and personal hygiene products.



Ceramics, glassware and housewares.



Hazardous waste, sharps and electronics.



home and construction waste.



Scrap metal, wires and cables. Organic, kitchen, yard and animal waste.



RECYCLE RIGHT!

About one third of household waste is made up of packaging and printed paper that is recyclable. By separating recyclables from waste and putting them at the curb for collection, you are contributing to a healthier and cleaner environment and community.



ুকু RESPONSIBLE DISPOSAL!

Every year, Emterra Environmental ships 500,000 MT of recyclables to end markets to be re-manufactured into new green products. Be part of the solution.

We believe everything has value. If an item you are looking to dispose of is not listed, find out how to dispose of it properly, visit:

http://www.gov.mb.ca/sd/wastewise/index.html



Thinking innovatively Transforming waste to resources' **EMTERRA ENVIRONMENTAL CUSTOMER SERVICE:**

204.772.0770 www.emterra.ca @EmterraGroup

